

Catalog #: Project: Туре:


Date:

Notes:

3" acrobat LED Pinhole Downlight - Warm Dimming

Non-IC New Construction Housing

Round or Square / Trimmed or Trimless



Wattage	CCT	Delivered Lumens	Efficacy
10W	1850 - 3000K	680lm	68lpw
15W	1850 - 3000K	945lm	63lpw
Lumens will v	ary depending on CCT, op	tic & lens option	

Description

- Acrobat downlight delivers over 900lm through a 2" pinhole with four optical distributions. Delivered lumens are maintained in different ceiling thicknesses.
- Drivers are accessible from below the ceiling.

LED Light Engine

Warm dimming LED technology provides the natural sensation of circadian rhythm.

Field Replaceable Dimming Driver

- Power factor > 0.9, 50/60Hz
- Multiple dimming drivers available
- Complies with IEEEC62.41 surge protection

Housing

Non-IC rated housing must be kept a minimum of 3" from insulation. 18 gauge galvanized steel housing and junction box with 1/2" trade size knockouts. Includes universal butterfly brackets to accommodate C-Channel, adjustable bar hangers, and EMT. C-Channel is recommended for T-bar ceilings and must be ordered separately. Adjustable wood joist bar hangers are included. Max. ambient temperature: 104°F (40°C)

Ceiling Thickness

- Accommodates ceiling thickness from 1/2" to 1-1/2" (Extended 2" collar available, must specify)
- Delivered lumens are maintained through entire range

Trim Style

- Die-cast aluminum pinhole trim with powder coat finishes, consult factory for custom finishes
- · Trimless mud plate and wood ceiling option available

Accessories

Accommodates (2) accessories, a media holder is required. Accessories are not compatible when used with lensed trim.

Emergency

Remote inverter operates for 90 minutes with remote test switch available, requires above ceiling access.

Listing/Warranty

- Patent pending
- Five (5) year limited warranty
- UL listed to US and Canadian standards for damp locations
- UL listed to US and Canadian standards for wet locations when used with lens



Housing Order Matrix (Example: A3-NC15S-R00-LCB-24)

Туре	Wattage	Driver		Aperture	Trim Style		Rev	Extended Collar	Hanger Bar
A3-NC (Non-IC)	10 (10W) 15 (15W)	L1 L2 L3 EL1 EL2 DMX LR1	(ERP, Universal Dim, Triac/ELV/0-10V 10% 120-277V) (Lutron Hi-lume® 2-Wire 1% 120V) (Lutron EcoSystem® 5% 120-277V) (Lutron Hi-lume® Fade-to-Black 1% 120-277V) (eldoLED DALI 1% 120-277V) (eldoLED 0-10V 1% 120-277V) (DMX 1% 120-277V) (Remote Lutron Hi-lume® 2-Wire 1% 120V) (Remote ERP, Universal Dim, Triac/ELV/0-10V 10% 120-277V)	-R (Round) -S (Square)	TL	(Flanged) (Trimless) (Wood Ceiling)	00	(blank) (Standard 1-1/2") -2 (Up to 2")	(blank) (Standard) - LCB-24 (24" (-Channel) - LCB-48 (48" C-Channel)

1. Forward and reverse phase dimming at 120V only All drivers are accessible from below the ceiling.

Trim Order Matrix (Example: A3-3RWH-WHWD30-NL-00)

Trim	Aperture	Reflector Finish	Flange Finish	LED Light Engine	Optic	Lens Type	
A3-3	R (Round) S (Square)	()	(blank) (Trimless / Wood Ceiling) -WH (White) -BL (Black) -SA (Satin Aluminum) -BZ (Bronze)	WD (Warm Dim)	10 (Spot) 30 (Narrow Flood) 50 (Flood) 80 (Wide Flood)	-NL (No Lens - damp location) -FR (Frosted - wet location) -MP (Solite - wet location) -CL (Clear - wet location)	-00

Accessories (Note: Media holder required)

(Media Holder- required)
(Hex Louver)
(Frosted Lens)
(Solite Lens)
(Clear Lens)
(Linear Spread Lens)

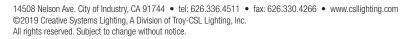
oplics

A3-10-OPTIC	(10° Spot)
A3-30-OPTIC	(30° Narrow Flood)
A3-50-0PTIC	(50° Flood)
A3-80-OPTIC	(80° Wide Flood)

Emergency

EM-1000 (25W LED Remote Inverter) EM-1002 (10W LED Remote Emergency Driver) EM-1003 (35W LED Remote Inverter) EM-1004 (50W LED Remote Inverter)

Spec-00136 Revised 04/27/2020





3" acrobat LED Pinhole Downlight - Warm Dimming

Non-IC New Construction Housing

Round or Square / Trimmed or Trimless

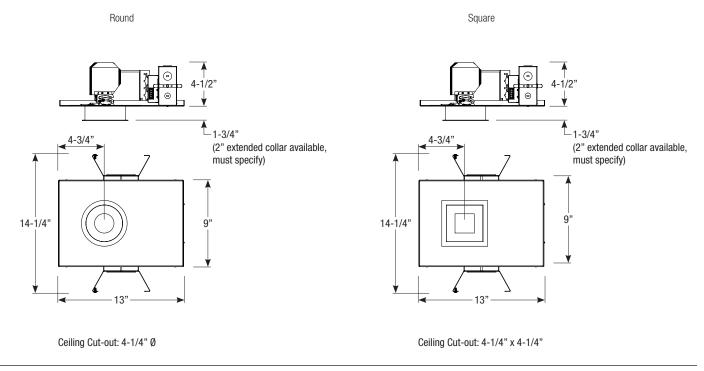
Catalog #:	
Project:	

Туре:

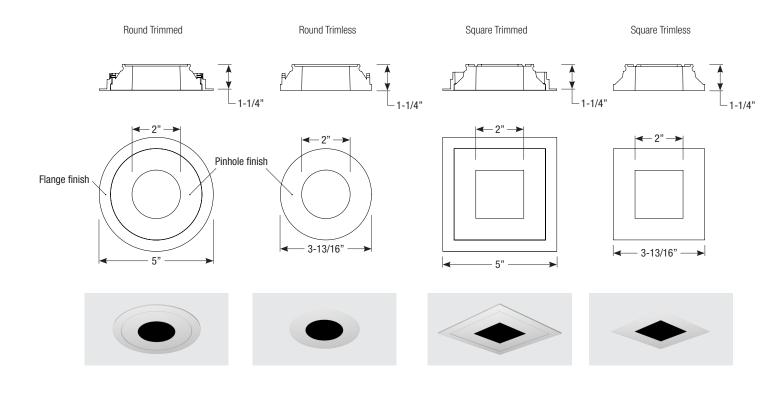
Date:

Notes:

Housing Dimensions



Trim Dimensions



Spec-00136 Revised 04/27/2020

